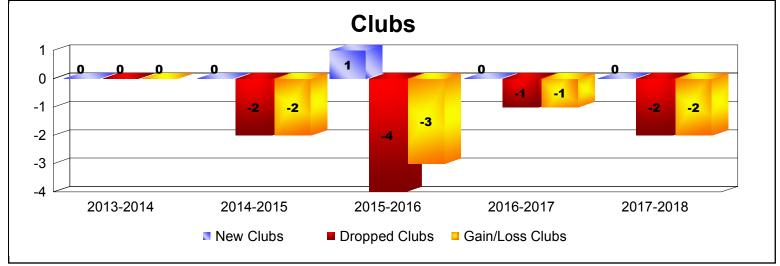
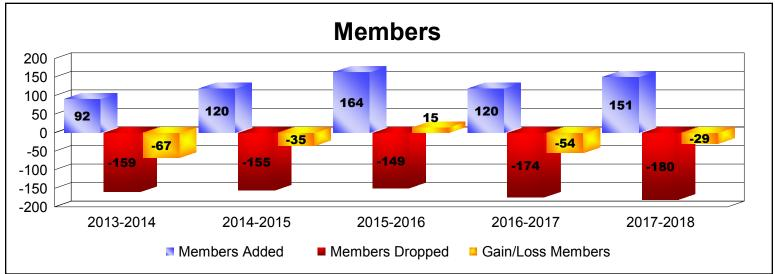
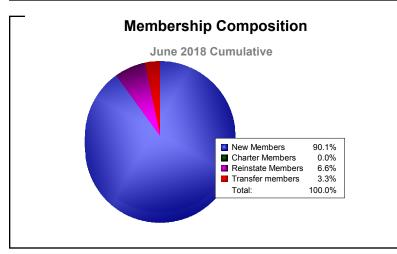
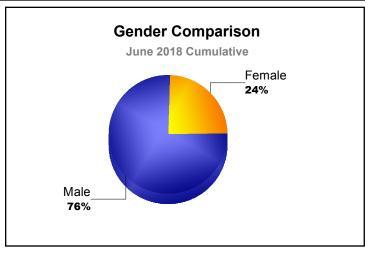
District 26 M1 As of June 2018 Cumulative

Year	New Clubs	Dropped Clubs	Gain/ Loss Clubs	New Members	Charter Members	Reinstate Members	Transfer Members	Total Member Added	Total Members Dropped	Gain/ Loss Members
2013-2014	0	0	0	80	0	10	2	92	-159	-67
2014-2015	0	-2	-2	107	0	7	6	120	-155	-35
2015-2016	1	-4	-3	135	21	7	1	164	-149	15
2016-2017	0	-1	-1	110	0	8	2	120	-174	-54
2017-2018	0	-2	-2	136	0	10	5	151	-180	-29
Average	0	-2	-2	114	4	8	3	129	-163	-34









MBR0065 Page 1 of 1 8/27/2018 9:24:28AM